

Mechanically operated valves Series 1 and 3

Series 1: 3/2-way and 5/2-way, ports G1/8 and G1/4

Series 3: 3/2-way and 5/2-way, ports G1/8



These mechanically operated valves have been designed with three different types of actuation:

- plunger
- lever/roller
- unidirectional lever/roller
 In each case, return is triggered by a mechanical spring.

3/2-way monostable valves Series 3 are normally closed in the rest position when pressure is supplied in 1 and are normally open when pressure is supplied on connection 3, the user port 2 remaining unchanged.

5/2-way valves Series 3 can be supplied via the ports 3 and 5 with two different pressures if a cylinder has to be operated using a delivery pressure which is different from the return pressure.

GENERAL DATA

Construction spool-type (Series 3), poppet-type (Series 1)

Valve group 3/2, 5/2 way/pos.

Materials aluminium body, brass poppet, stainless steel spool, NBR seals

Ports G1/8, G1/4
Ambient temperature 0°C ÷ 60°C
Medium temperature 0°C ÷ 50°C
Operating pressure see models

Fluid Filtered air, without lubrication. If lubricated air is used, it is recommended to use ISO VG32 oil.

Once applied the lubrication should never be interrupted.



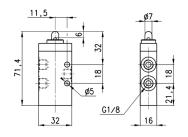
CODING EXAMPLE

| 3 | 3 | 8 | - | 94 | 5 |
|----|---|---|---|----|---|
| 3 | SERIES: 1 3 | | | | |
| 3 | FUNCTION: 3 = 3/2 ways NC 4 = 3/2 ways NO (only Series 1) 5 = 5/2 ways | | | | |
| 8 | PORTS: 8 = G1/8 4 = G1/4 (only Series 1) | | | | |
| 94 | ACTUATION: 94 = plunger 95 = lever/roller 96 = unidirectional roller | | | | |
| 5 | RESETTING: 5= spring return | | | | |

Valve Mod. 338-945





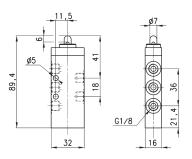


| Mod. | Operating pressure (bar) | Flow (Nl/min) | Actuating force (N) |
|---------|--------------------------|---------------|---------------------|
| 338-945 | -0.9 ÷ 10 | 700 | 32 |

C₹ CAMOZZI

Valve Mod. 358-945



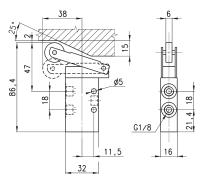




| Mod. | Operating pressure (bar) | Flow (Nl/min) | Actuating force (N) |
|---------|--------------------------|---------------|---------------------|
| 358-945 | -0.9 ÷ 10 | 700 | 35 |

Valve Mod. 338-955



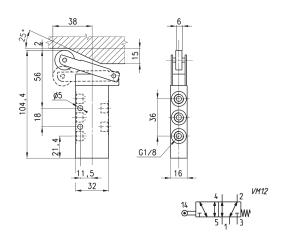




| Mod. | Operating pressure (bar) | Flow (Nl/min) | Actuating force (N) |
|---------|--------------------------|---------------|---------------------|
| 338-955 | -0.9 ÷ 10 | 700 | 15 |

Valve Mod. 358-955



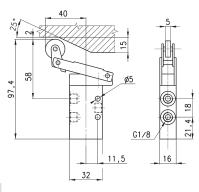


| Mod. | Operating pressure (bar) | Flow (Nl/min) | Actuating force (N) |
|---------|--------------------------|---------------|---------------------|
| 358-955 | -0.9 ÷ 10 | 700 | 17 |



Valve Mod. 338-965



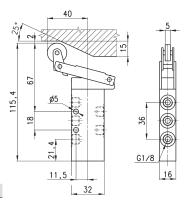


| | 2 | VM08 | |
|----------|------|------|--|
| % | 1 . | T. W | |
| 12(10) | 1(3) | 3(1) | |

| Mod. | Operating pressure (bar) | Flow (Nl/min) | Actuating force (N) |
|---------|--------------------------|---------------|---------------------|
| 338-965 | -0.9 ÷ 10 | 700 | 15 |

Valve Mod. 358-965



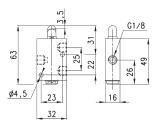




| Mod. | Operating pressure (bar) | Flow (Nl/min) | Actuating force (N) |
|---------|--------------------------|---------------|---------------------|
| 358-965 | -0.9 ÷ 10 | 700 | 16 |

Valve Mod. 138-945



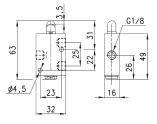




| Mod. | Operating pressure (bar) | Flow rate (Nl/min) | Actuating force at 6 bar (N) |
|---------|--------------------------|--------------------|------------------------------|
| 138-945 | 0 ÷ 10 | 500 | 70 |

Valve Mod. 148-945





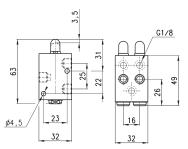


| Mod. | Operating pressure (bar) | Flow rate (Nl/min) | Actuating force at 6 bar (N) |
|---------|--------------------------|--------------------|------------------------------|
| 148-945 | 0 ÷ 10 | 500 | 70 |

CAMOZZI Automation

Valve Mod. 158-945



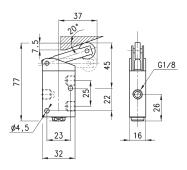


| | | 4 | | 2 | VM09 |
|-----|-----|----|-----|---|------|
| 14_ | T . | Ų, | , / | | , |
| | | 5 | 1 | 3 | |

| Mod. | Operating pressure (bar) | Flow rate (Nl/min) | Actuating force at 6 bar (N) |
|---------|--------------------------|--------------------|------------------------------|
| 158-945 | 0 ÷ 10 | 500 | 120 |

Valve Mod. 138-955



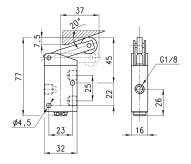




| Mod. | Operating pressure (bar) | Flow rate (Nl/min) | Actuating force at 6 bar (N) |
|---------|--------------------------|--------------------|------------------------------|
| 138-955 | 0 ÷ 10 | 500 | 36 |

Valve Mod. 148-955





| | 2 | VM04 |
|----|-------|----------|
| 12 | , T T | w |
| | 1 | T3''' |

| Mod. | Operating pressure (bar) | Flow rate (Nl/min) | Actuating force at 6 bar (N) |
|---------|--------------------------|--------------------|------------------------------|
| 138-955 | 0 ÷ 10 | 500 | 36 |

Valve Mod. 158-955



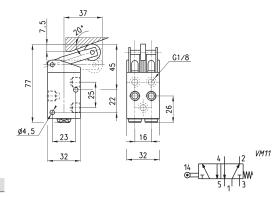
| 37 61/8 61/8 61/8 61/8 61/8 61/8 61/8 61/8 | M 11 |
|--|-------------|
|--|-------------|

| Mod. | Operating pressure (bar) | Flow rate (Nl/min) | Actuating force at 6 bar (N) |
|---------|--------------------------|--------------------|------------------------------|
| 158-955 | 0 ÷ 10 | 500 | 92 |



Valve Mod. 158-955

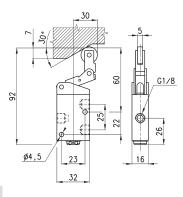




| Mod. | Operating pressure (bar) | Flow rate (Nl/min) | Actuating force at 6 bar (N) |
|---------|--------------------------|--------------------|------------------------------|
| 158-955 | 0 ÷ 10 | 500 | 92 |

Valve Mod. 138-965



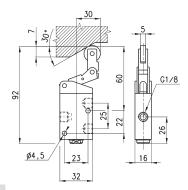




| Mod. | Operating pressure (bar) | Flow rate (Nl/min) | Actuating force at 6 bar (N) |
|---------|--------------------------|--------------------|------------------------------|
| 138-965 | 0 ÷ 10 | 500 | 41 |

Valve Mod. 148-965



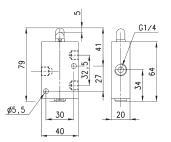




| Mod. | Operating pressure (bar) | Flow rate (Nl/min) | Actuating force at 6 bar (N) |
|---------|--------------------------|--------------------|------------------------------|
| 138-965 | 0 ÷ 10 | 500 | 41 |

Valve Mod. 134-945





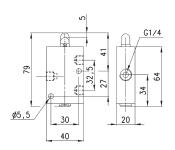
| | 2 | VM01 |
|----|----|----------|
| 12 | TT | w |
| | 11 | 13 |

| Mod. | Operating pressure (bar) | Flow rate (Nl/min) | Actuating force at 6 bar (N) |
|---------|--------------------------|--------------------|------------------------------|
| 134-945 | 0 ÷ 10 | 1250 | 64 |

CAMOZZI Automation

Valve Mod. 144-945



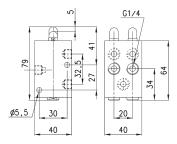




| Mod. | Operating pressure (bar) | Flow rate (Nl/min) | Actuating force at 6 bar (N) |
|---------|--------------------------|--------------------|------------------------------|
| 134-945 | 0 ÷ 10 | 1250 | 64 |

Valve Mod. 154-945



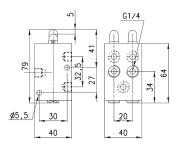




| Mod. | Operating pressure (bar) | Flow rate (Nl/min) | Actuating force at 6 bar (N) |
|---------|--------------------------|--------------------|------------------------------|
| 154-945 | 0 ÷ 10 | 1250 | 147 |

Valve Mod. 154-945







| Mod. | Operating pressure (bar) | Flow rate (Nl/min) | Actuating force at 6 bar (N) |
|---------|--------------------------|--------------------|------------------------------|
| 154-945 | 0 ÷ 10 | 1250 | 147 |

Valve Mod. 134-955



| 96 30 30 40 | G1/4 |
|-------------|------|
| 40 | |

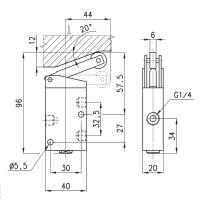
| | 2 VM04 |
|-----|----------|
| 12 | -1-7 w |
| υ_п | 11 13" |

| Mod. | Operating pressure (bar) | Flow rate (Nl/min) | Actuating force at 6 bar (N) |
|---------|--------------------------|--------------------|------------------------------|
| 134-955 | 0 ÷ 10 | 1250 | 41 |



Valve Mod. 144-955



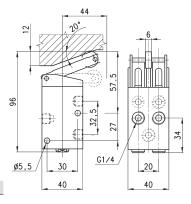


| | 2 | VM04 |
|------------------|----|------|
| 12 ⊙ = | | J.w |
| | 11 | 13 |

| Mod. | Operating pressure (bar) | Flow rate (Nl/min) | Actuating force at 6 bar (N) |
|---------|--------------------------|--------------------|------------------------------|
| 134-955 | 0 ÷ 10 | 1250 | 41 |

Valve Mod. 154-955







| Mod. | Operating pressure (bar) | Flow rate (Nl/min) | Actuating force at 6 bar (N) |
|---------|--------------------------|--------------------|------------------------------|
| 154-955 | 0 ÷ 10 | 1250 | 110 |