

## Pneumatically and electropneumatically operated valves - Series 8

Product code: 810C3104-F131Y-N002FC014

Datasheet creation date: 10/03/2025 12:02

Check the most updated document online 3 click here











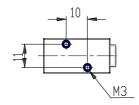
## TECHNICAL DATA

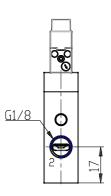
| Series                      | 8   |
|-----------------------------|---|
| Size                        | 10 = Size 1   |
| Body design                 | C3 = valve with aluminium body threaded connections       |
| Number of ways - Function   | 1 = 2/2 NC  |
| Pneumatic connections       | 04= G1/8  |
| Orifice diameter            | F1= 5.0mm (T1)  |
| Seal material               | 3 = FKM   |
| Body material               | 1= aluminium  |
| Manual override             | Y = provided monostable                                   |
| Mounting accessories        | N = not provided  |
| Options                     | 00 = no option  |
| Electrical connection       | 2F = KN in line type + protection + led - only for size 1 |
| Voltage - power consumption | C014= 24V DC 1.3/0.25                                     |
| Version                     | = Standard  |

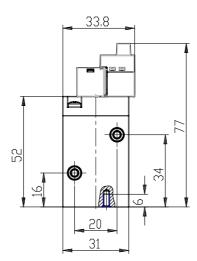


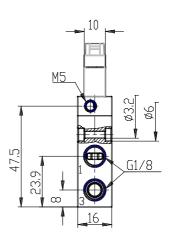
## Pneumatically and electropneumatically operated valves - Series 8

Product code: 810C3104-F131Y-N002FC014









## DIMENSIONS

| Series                      | 8                                |
|-----------------------------|----------------------------------|
| Size                        | 10 = Size 1                      |
| Body design                 | C3 = valve with aluminium        |
|                             | body threaded connections        |
| Number of ways - Function   | 1 = 2/2 NC                       |
| Pneumatic connections       | 04= G1/8                         |
| Orifice diameter            | F1= 5.0mm (T1)                   |
| Seal material               | 3 = FKM                          |
| Body material               | 1= aluminium                     |
| Manual override             | Y = provided monostable          |
| Mounting accessories        | N = not provided                 |
| Options                     | 00 = no option                   |
| Electrical connection       | 2F = KN in line type +           |
|                             | protection + led - only for size |
|                             | 1                                |
| Voltage - power consumption | C014= 24V DC 1.3/0.25            |
| Version                     | = Standard                       |