

## • - Series 97 Product code: 97A2A040A0125V

## Datasheet creation date: 07/03/2025 17:36

Check the most updated document online 🖄 <u>click here</u>



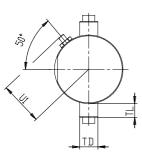


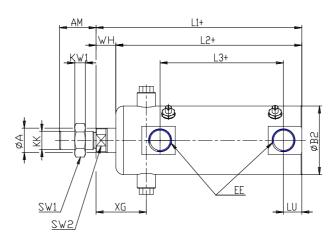


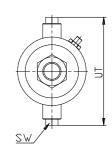
## TECHNICAL DATA

| Series (mm)          | 97   |
|----------------------|--|
| Diameter (mm)        | 40   |
| Version (mm)         | A = front end block with pin                                   |
| Operation (mm)       | 2 = double-acting (front and rear cushions)                    |
| Materials (mm)       | A = stainless steel AISI 304 - PU seals                        |
| Construction (mm)    | A = standard (locking ring for end cap V + lock nut for rod U) |
| Stroke type          | standard   |
| Stroke (mm)          | 125  |
| rod seal in FKM (mm) | V = rod seal in FKM  |









## DIMENSIONS

| ØA (mm)   | 16       |
|-----------|----------|
|           |          |
| AM (mm)   | 24       |
| ØB (mm)   | -        |
| Ø B2 (mm) | 45       |
| CB (mm)   | -        |
| CX (mm)   | -        |
| EE (mm)   | G 1/4    |
| EP (mm)   | -        |
| EX (mm)   | -        |
| EW (mm)   | -        |
| F (mm)    | 6        |
| G (mm)    | 50       |
| KK (mm)   | M12X1,25 |
| PL (mm)   | 0.0      |
| SW (mm)   | 8        |
| SW1 (mm)  | 19       |
| KW1 (mm)  | 7        |
| SW2 (mm)  | 13       |
| U1 (mm)   | 27       |
| ₩Н        | 13.0     |
| L1        | 135.0    |
| L2 (mm)   | 122.0    |
| L3 (mm)   | 81       |

| L4        | -  |
|-----------|----|
| L7 (mm)   | -  |
| L (mm)    | -  |
| LT (mm)   | -  |
| LU (mm)   | 12 |
| KW (mm)   | -  |
| Ø KV (mm) | -  |
| XD (mm)   | -  |
| XG (mm)   | 33 |
| TD (mm)   | 12 |
| TL (mm)   | 9  |
| UB (mm)   | -  |
| UT (mm)   | 71 |
| ZC (mm)   | -  |
| Z (mm)    | -  |